HDLController Documentation

Release 0.5.2

Paul-Emmanuel Raoul

TABLE OF CONTENTS

1	Overview		
2	Installation2.1From PyPI (recommanded)2.2From sources	5 5 5	
3	Usage	7	
4	Modules 4.1 HDLController	9 9	
Ру	thon Module Index	11	
In	dex	13	

HDLController is an HDLC controller written in Python and based on the python4yahdlc Python module to encode and decode the HDLC frames.

TABLE OF CONTENTS 1

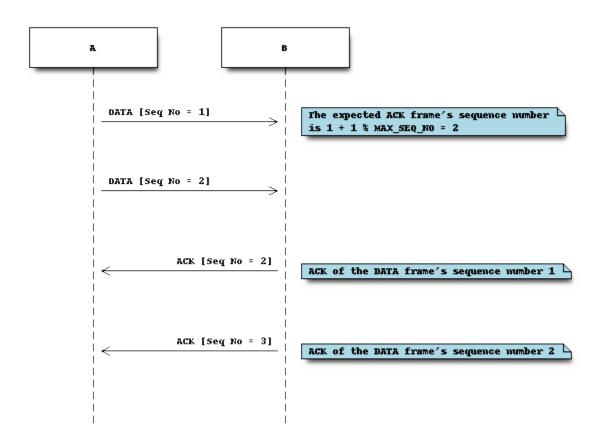
2 TABLE OF CONTENTS

OVERVIEW

The HDLC controller supports the following frames:

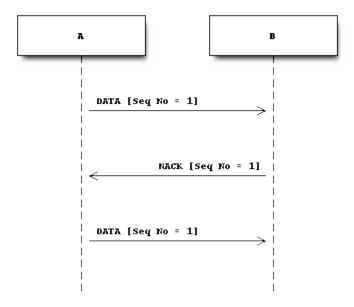
- DATA (I-frame with Poll bit)
- ACK (S-frame Receive Ready with Final bit)
- NACK (S-frame Reject with Final bit)

Each DATA frame must be positively or negatively acknowledged using respectively an ACK or NACK frame. The highest sequence number is 7. As a result, when sending a DATA frame, the expected acknowledgment sequence number is $seq_no + 1 \% MAX_SEQ_NO$ with $MAX_SEQ_NO = 8$.

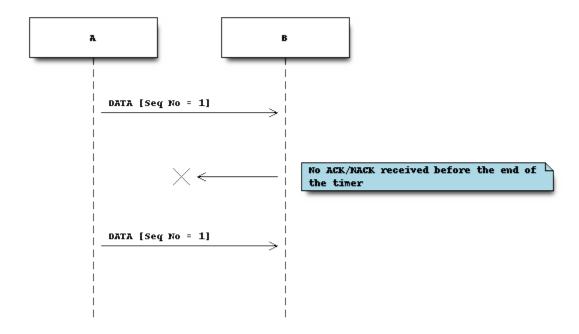


The number of DATA frames that can be sent before receiving the first acknowledgment is determined by the window parameter of *HDLController*. Its default value is 3.

If the FCS field of a received frame is not valid, an NACK will be sent back with the same sequence number as the one of the corrupted frame to notify the sender about it:



For each DATA frame sent, a timer is started. If the timer ends before receiving any corresponding ACK and NACK frame, the DATA frame will be sent again:



The default timer value is 2 seconds and can be changed using the sending_timeout parameter of HDLController.

CHAPTER

TWO

INSTALLATION

2.1 From PyPI (recommanded)

pip3 install --upgrade hdlcontroller

2.2 From sources

HDLController is packaged with Setuptools.

The default Git branch is develop. To install the latest stable version, you need to clone the main branch.

git clone https://github.com/SkypLabs/python-hdlc-controller.git
cd python-hdlc-controller
pip3 install --upgrade .

CHAPTER

THREE

USAGE

To create a new HDLC controller instance, you need to call the HDLController class with two parameters:

```
hdlc_c = HDLController(read_func, write_func)
```

The first parameter is a function used to read from the serial bus while the second parameter is a function used to write on it. For example, using the pyserial module:

```
ser = serial.Serial('/dev/ttyACM0')

def read_serial():
    return ser.read(ser.in_waiting)

hdlc_c = HDLController(read_serial, ser.write)
```

To start the reception thread:

```
hdlc_c.start()
```

To send a new data frame:

```
hdlc_c.send('Hello world!')
```

And to get the next received data frame available in the *HDLController* internal queue:

```
data = hdlc_c.get_data()
```

The get_data() method will block until a new data frame is available.

Finally, to stop all the *HDLController* threads:

```
hdlc_c.stop()
```

8 Chapter 3. Usage

CHAPTER

FOUR

MODULES

4.1 HDLController

An HDLC controller based on python4yahdlc.

class Receiver(read_func: Callable[[], bytes], write_func: Callable[[bytes], Optional[int]], send_lock: allocate_lock, senders_list: Dict[SequenceNumber, Sender], frames_received: Queue, callback: Optional[Callable[[bytes], None]] = None, fcs_nack: bool = True)

Thread used to receive HDLC frames.

join(timeout: Optional[Timeout] = None)
Stops the current thread.

run()

Method representing the thread's activity.

You may override this method in a subclass. The standard run() method invokes the callable object passed to the object's constructor as the target argument, if any, with sequential and keyword arguments taken from the args and kwargs arguments, respectively.

Thread used to send HDLC frames.

```
ack\_received() \rightarrow None
```

Informs the sender that the related ACK frame has been received. As a consequence, the current thread is being stopped.

 $join(timeout: Optional[Timeout] = None) \rightarrow None$

Stops the current thread.

 $nack_received() \rightarrow None$

Informs the sender that an NACK frame has been received. As a consequence, the data frame is being resent.

run() \rightarrow None

Method representing the thread's activity.

You may override this method in a subclass. The standard run() method invokes the callable object passed to the object's constructor as the target argument, if any, with sequential and keyword arguments taken from the args and kwargs arguments, respectively.

$\texttt{get_data}() \rightarrow \texttt{bytes}$

Gets the next frame received.

This method will block until a new data frame is available.

$get_senders_number() \rightarrow int$

Returns the number of active senders.

```
send(data: bytes) \rightarrow None
```

Sends a new data frame.

This method will block until a new room is available for a new sender. This limit is determined by the size of the window.

```
set\_receive\_callback(callback: Callable[[bytes], None]) \rightarrow None
```

Sets the receive callback function.

This method has to be called before starting the HDLC controller.

```
set\_send\_callback(callback: Callable[[bytes], None]) \rightarrow None
```

Sets the send callback function.

If the HDLC controller has already been started, the new callback function will be taken into account for the next data frames to be sent.

$set_sending_timeout(sending\ timeout:\ Timeout) \rightarrow None$

Sets the sending timeout.

$start() \rightarrow None$

Starts HDLC controller's threads.

$stop() \rightarrow None$

Stops HDLC controller's threads.

10 Chapter 4. Modules

PYTHON MODULE INDEX

h

hdlcontroller.hdlcontroller,9

12 Python Module Index

INDEX

A	S				
ack_received() (hdlcon- troller.hdlcontroller.HDLController.Sender	send() (hdlcontroller.hdlcontroller.HDLController method), 10				
method), 9	set_receive_callback() (hdlcon-				
G	troller.hdlcontroller.HDLController method), 10				
<pre>get_data() (hdlcontroller.hdlcontroller.HDLController</pre>	<pre>set_send_callback() (hdlcon- troller.hdlcontroller.HDLController method),</pre>				
<pre>get_senders_number() (hdlcon-</pre>	10				
troller.hdlcontroller.HDLController method), 10	<pre>set_sending_timeout() (hdlcon- troller.hdlcontroller.HDLController method), 10</pre>				
Н	start() (hdlcontroller.hdlcontroller.HDLController				
HDLController (class in hdlcontroller.hdlcontroller), 9	method), 10				
hdlcontroller.hdlcontroller module, 9	stop() (hdlcontroller.hdlcontroller.HDLController method), 10				
HDLController.Receiver (class in hdlcon- troller.hdlcontroller), 9					
HDLController.Sender (class in hdlcontroller.hdlcontroller), 9					
J					
join() (hdlcontroller.hdlcontroller.HDLController.Receiver method), 9					
join() (hdlcontroller.hdlcontroller.HDLController.Sender method), 9					
M					
module					
hdlcontroller.hdlcontroller,9					
N					
nack_received() (hdlcon-					
$troller. hdl controller. HDL Controller. Sender \\ method), 9$					
R					
run() (hdlcontroller.hdlcontroller.HDLController.Receiver					
method), 9 run() (hdlcontroller hdlcontroller HDI Controller Sender					
run() (hdlcontroller.hdlcontroller.HDLController.Sender method), 9					